

4-PERSON MODERN CUBICLE WORKSTATIONS | SAPPHIRE CUBICLE SYSTEM | 14X9X52"H



\$10,515.14

Overall Footprint Size: 14'1"W x 9'D x 52"H
Individual Workstation Size: 7'W x 6'D x 52"H

• Panels Pictured:

Fabric: PumpkinLaminate: White

Glass: Clear Tempered
Worksurfaces Pictured: White

• worksurfaces Picturea: w

• Trim Pictured: Silver

• Storage Shown: 3-Drawer Box/Box/File Pedestals



• Also shown are frosted acrylic modesty panels

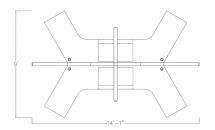
The configuration pictured is completely customizable! View the fabric and laminate options to the left


1. Due to screen resolution and lighting variations color may look different in person from what you see in the image.


Contact our designers to create your dream office. 1-888-993-3757 or e-mail sales@skutchi.com

SKU: SAPC-120-04-14x9x52

GALLERY IMAGES







PRODUCT DESCRIPTION

Why Buy Our 4-Person Modern Cubicle Workstations?

Are you looking for 4-person modern cubicle workstations? The <u>Sapphire Cubicle System</u> is our premier cubicle workstation product line. This commercial-grade cubicle system is both scalable and



durable. Its lightweight construction makes it a sound investment for any office or work environment. Because of its modular design, any number of 4-person modern cubicle workstations can be made. Also, this cubicle system features a variety of choices for the panels (multi-colored fabrics, patterned laminates, and tempered glass) and offers panels reaching 39", 52", and 65" in height. And don't forget, this cubicle system also offers electrical cord/data networking cable conduits along the base of each panel to hide cable clutter.

What Comes With This Product?

The 4-person modern cubicle workstation pictured on this page shows our **Sapphire Cubicle System** divider panels with a unique, 120 degree worksurfaces. This arrangement is often ideal for libraries, showrooms, call centers, or other open seating areas of your business. You can select other colors for the panels, change the overall sizes of the worksurfaces, adjust the height of the panel divider walls, or select a different laminate for the worksurfaces if you'd like. Also, there are many extras you can add to your cubicle workspace such as locking storage bins, pedestal cabinets, accessory racks, monitor arms, paper trays, writing utensil holders, and many other features to complete your project.

What Else?

Finally, it's important you have a clear understanding of all accessories and choices available for our 4person modern cubicle workstations. For this reason, we suggest you contact *SKUTCHI Designs Inc.* today. We'd be happy to answer your questions before your purchase.